Model: U 400

Commercial Under Bench Glass Washer





Product Advantages



Mike-1

Fully electronic control with integrated infrared technology



Delicate Wash Protection

Soft-start feature starts the wash pump slowly and gradually builds water pressure, protecting glassware from shifting or breaking



Optimal Wash Performance

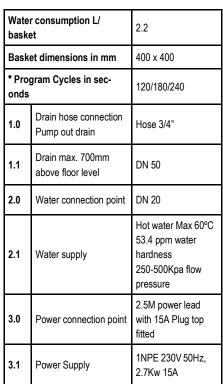
Powerful upper and lower wash and rinse arms

Original Eco Filter System

Provides exceptional cleaning results thanks to wash water filtration with dirt removal capabilities and optimal tank water regeneration

Technical Data

Drawing Dimensions



*For connection to cold water and/or short basket exchange times, the wash cycles may increase to achieve hygienic final rinse temperatures.

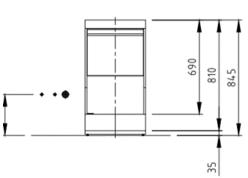
Optional Features: Stainless steel Cupboard—ideal for chemical storage

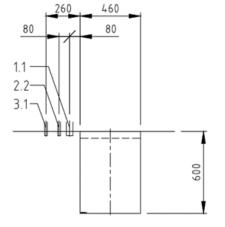
Ready to Install

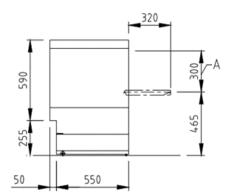
Supplied with fill and drain hoses. Electrical cable, detergent and rinse aid and supply lines (Watermark Approved)

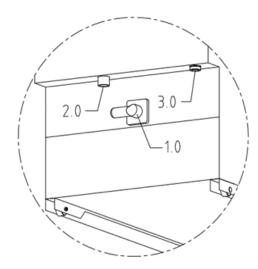
Heat Is Retained In The Machine

Double wall construction, saves energy and reduces operating costs









√ Perfect Results Every Time

Equipped with rinse and drain pumps as standard features

J Easy To Clean

Self-clean cycle for easy, hygienic cleaning of the wash chamber

J Ideal For Tall Dishware

300mm entry height